INTERNATIONAL FORTRESS DEPOSITORY SAFES

Depository Storage for Daily Cash Management

Depository Slot

Features a mailbox type drop-down drawer for convenient deposit of cash and valuables

• Heavy Duty Construction

Body is 1/4" solid plate steel construction with a 1/2" solid plate steel door

Standard Lock Devices

Single or double nose keylocks and ULlisted Group II combination locks are standard choices

• Auto Firing Passive Relocker

Protects locks during forced entry attempt

Bolt Detent

When retracting, the chrome-plated locking bolts remain inside the door to prevent damage to the bolts as the door is closed

Anchor Holes

Each safe is built standard with a minimum of four anchor holes for bolting the safe to the floor





FINANCIAL

AMUSEMENT

HOSPITALITY

GAMING

RESTAURANTS

JEWELRY

CANNABIS

















DEPOSITORY SAFES

The International Fortress

Depository Safe is the centerpiece of daily cash management for retail stores, restaurants and any business environment where accumulating cash in the cash drawer is at risk for armed robbery or internal theft.

A most effective loss prevention practice is

to transfer excess cash to temporary and secure storage through the workday. The Depository Safe acts as a convenient and secure way station between the cash

drawer and final disposition of daily receipts by bank deposit, armored car pickup, or transfer to a high security safe. The safe deters hold ups and internal theft. Cash Management safes are not recommended for overnight or unattended storage.

Despository Safes feature a mailbox type dropdown drawer for fast and easy deposit of cash

> and valuables into the safe without having to open it. Drops are made into a storage compartment through a one-way deposit system that secures the contents until authorized access is gained through the door.

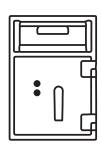




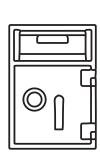





F-1310 S



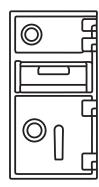
F-2014 K



F-2014 C



F-2014 LOC-KK



F-2014 LOC-CC



MS2 K







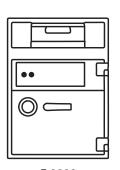
F-2014 K

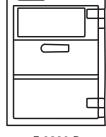
F-2014 LOC-CK

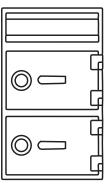
F-2014 LOC-CC

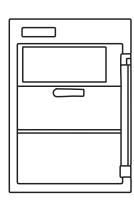
DEPOSITORY SAFES

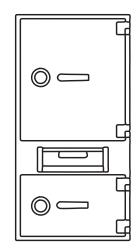
Models are designed with two separate compartments — one for deposit collection and one for storage.











F-2820

F-2820 D

F-3020 DD-EE

F-3020 D

F-4620 DD-EE

















F-4620 DD-EE

DEPOSITORY SAFES

Additional Features

• Front-Loading Access

Depositories open in the front instead of on top, allowing for under-counter placement of the safe.

Fish-Resistant

Incorporates an anti-fish baffle to deter theft when attempting to "fish" the safe contents through the deposit drawer.

Auto Lock Feature

The locking bolts automatically extend in the safe body, locking the door, when equipped with a digital lock.

All locks are protected by a drill-resistant hardplate.

Powder Coat Paint

Prevents rust on the inside and outside of the safe.

Lock Protection

Electronic digital pushbutton locks with operational features such as programmable combinations, multiple user interface, time

delay, and auditing are available

and can be configured with electronic lock devices from leading manufacturers.

Options

· Custom sizes and colors available

Locking deposit drawers available

Biometric locks available

Coin trays available

Extra shelves available

· Most models available in right swing door

Specifications

Model	Exterior H x W x D (in)	Weight (lbs)
MS 2K	8 x 6 x 12	28
F-1310S	13 x 10 x 9	45
F-2014 K	20 x 14 x 14	130
F-2014 C	20 x 14 x 14	130
F-2014 E	20 x 14 x 14	130
F-2014 LOC-KK	27 x 14 x 14	150
F-2014 LOC-CK	27 x 14 x 14	150
F-2014 LOC-EK	27 x 14 x 14	150
F-2820 EK	28 x 20 x 20	250
F-2820 CK	28 x 20 x 20	250
F-2820 D1E (L22 Lock)	28 x 20 x 20	325
F-3020 DD-CC	30 x 20 x 20	260
F-3020 DD-EE	30 x 20 x 20	260
FL-4620 DD-EE	46 x 20 x 20	430

Add 2" to exterior depth for hinge & handle measurements.

Distributed By:

LEGEND K Key DD Double Door Electronic E C Combo LOC Locker on Top